

MICRO DIFFERENTIAL PRESSURE SWITCH MODEL DPS52







1)DPS52 front view 2)DPS52 bottom view 3)DPS52 upper part view

The DPS52 is an adjustable differential pressure switch capable of detecting miniscule changes in pressure due to the size and proven design. The switch set point or switching point can be field adjustable without the need of a manometer by simply using the adjustment knob and the built in calibrated visual scale. This switch is equipped a clear cover that not only protects the adjustment knob to be move involuntary but also provides class IP54 protection.

Features

- Sense the slight change of pressure, suitable for HVAC systems
- Automatic reset function
- Widely used in wards, laboratories, clean workshops and so on

Technical parameter

General

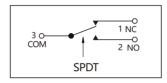
Basic information	
Pressure difference range	20200-5000Pa
Process connection	The inner and outer diameter
	of the plastic pipe can be selected
Terminal block	6.35*0.8 AMP standard flat insert
Tests / Admissions	UL60730
Electrical overview	
Switching load	1.5A(0.4A) at 250VAC
Resistive(inductive)	0.1A at 24VDC
Initial contact resistance	<100 milliohms
Installantion arrangement	
Installation torque	0.8N*M

Factory set	Vertical,
	pressure connections facing downwards

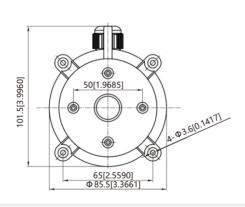
_		1040
Ope	rating	condition
OPC	.i a tii i g	COHAIGOH

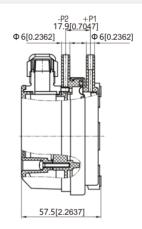
Medium	Air,non flammable
	or non hazardous gases
Temperature	Medium:-20+85°C[-4+185°F]
	Ambient:-40+85°C[-40+185°F]
IP grade	IP54 (with cover)
_	

Contact version



Dimensiones in mm(in)





Ordering information

Example part number:DPS52

Name	Model	Differential Pressure Range	Return Difference	Tolerance
DPS52 02 03 04 05 10 25 11 DPS52 50 03A 05A 06A 06 15 20 45	20200Pa	10±3Pa	15%	
	30300Pa	10±3Pa	15%	
	40400Pa	20±4Pa	15%	
	50500Pa	20±4Pa	15%	
	2001000Pa	100±15Pa	15%	
	5002500Pa	150±15Pa	15%	
	1001000Pa	50±5Pa	15%	
	10005000Pa	250±25Pa	15%	
	20300Pa	10±3Pa	15%	
	30500Pa	20±4Pa	15%	
	40600Pa	20±4Pa	15%	
	60600Pa	20±4Pa	15%	
	1001500Pa	50±5Pa	15%	
	20	2002000Pa	100±10Pa	15%
	45	5004500Pa	250±25Pa	15%

Note: The default accessories are a pipette, air tube (1.5m default length), and optional bracket. 1bar=100kPa=0.1MPa=14.5psi Please make separate remarks for special requirements.